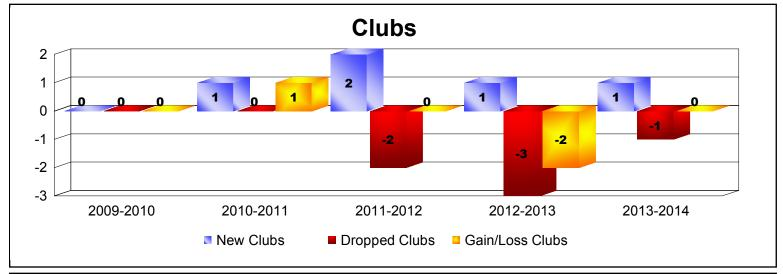
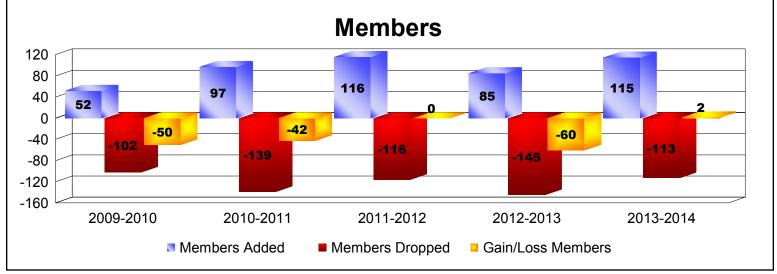
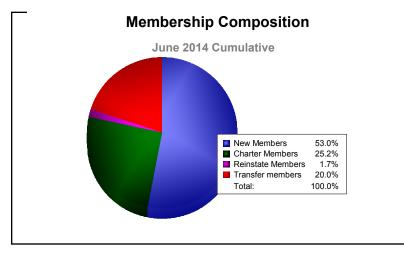
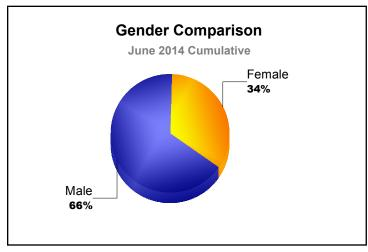
District 103IP As of June 2014 Cumulative

Year	New Clubs	Dropped Clubs	Gain/ Loss Clubs	New Members	Charter Members	Reinstate Members	Transfer Members	Total Member Added	Total Members Dropped	Gain/ Loss Members
2009-2010	0	0	0	45	0	1	6	52	-102	-50
2010-2011	1	0	1	49	21	3	24	97	-139	-42
2011-2012	2	-2	0	39	54	4	19	116	-116	0
2012-2013	1	-3	-2	37	28	5	15	85	-145	-60
2013-2014	1	-1	0	61	29	2	23	115	-113	2
Average	1	-1	0	46	26	3	17	93	-123	-30









MBR0065 Page 1 of 1 9/2/2014 12:32:46PM